

Features

- RoHS compliant* and halogen free**
- Surface mount SMC package
- Standoff voltage: 5 to 170 volts
- Peak Pulse Power: 5000 watts
- Typical temperature coefficient: $\Delta V_{BR} = 0.1 \% \times VBR @ 25 °C \times \Delta T$

5.0SMDJ Transient Voltage Suppressor Diode Series

General Information

Portable communications, computing and video equipment manufacturers are challenging the semiconductor industry to develop increasingly higher power density circuit protection

Bourns offers Transient Voltage Suppressor Diodes for surge and ESD protection applications, in compact chip package DO-214AB (SMC) size format. The Transient Voltage Suppressor series offers a choice of Working Peak Reverse Voltage from 5 V up to 170 V and Breakdown Voltage up to 209 V. Typical fast response times are less than 1.0 ps from 0 V to Breakdown Voltage.

Bourns® Chip Diodes conform to JEDEC standards, are easy to handle with standard pick and place equipment and the flat configuration minimizes roll away.

Agency Recognition

Description				
UL	File Number: E153537			

Electrical Characteristics (@ T_A = 25 °C Unless Otherwise Noted)

Parameter	Symbol	Value	Unit
Minimum Peak Pulse Power Dissipation (T _p = 1 ms) (Note 1,2)	P _{PK}	5000	Watts
Peak Forward Surge Current 8.3 ms Single Half Sine Wave Superimposed on Rated Load (JEDEC Method) (Note 3,4)	I _{FSM}	300	Amps
Steady State Power Dissipation @ TL = 50 °C	P _{M(AV)}	6.5	Watts
Maximum Instantaneous Forward Voltage @ I _{PP} = 100 A (For Unidirectional Units Only)	V _F	5	Volts
Operating Temperature Range	TJ	-55 to +150	°C
Storage Temperature Range	T _{STG}	-55 to +150	°C

- Non-repetitive current pulse, per Pulse Waveform graph and derated above T_A = 25 °C per Pulse Derating Curve.
- Thermal Resistance Junction to Lead.
- 8.3 ms Single Sine Wave duty cycle = 4 pulses maximum per minute (unidirectional units only).
- Mounted on 8.0 mm x 8.0 mm copper pad area to each terminal.

BOURNS

Asia-Pacific:

Tel: +886-2 2562-4117 • Email: asiacus@bourns.com

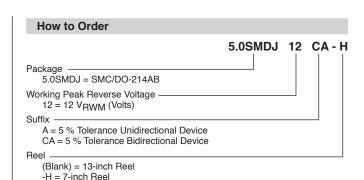
Europe:

Tel: +36 88 885 877 • Email: eurocus@bourns.com

The Americas:

Tel: +1-951 781-5500 • Email: americus@bourns.com

www.bourns.com





WARNING Cancer and Reproductive Harm - www.P65Warnings.ca.gov

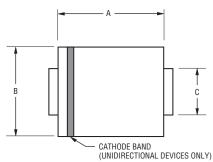
5.0SMDJ Transient Voltage Suppressor Diode Series

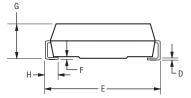
Electrical Characteristics (@ T_A = 25 °C Unless Otherwise Noted)

Unidirectiona	al Device	Bidirectional	Device	Breakdown Voltage V _{BR} (Volts)		Stand		Maximum Reverse Leakage @ V _{RWM}	Maximum Clamping Voltage @ Ipp (10/1000 μs)	Maximum Peak Pulse Current (10/1000 μs)	Maximum Clamping Voltage @ I _{pp} (8/20 µs)	Maximum Peak Pulse Current (8/20 μs)
Part Number	Part Marking	Part Number	Part Marking	Min.	Max.	@ I _T (mA)	V _{RWM} (V)	Ι _R (μ A)	V _C (V)	I _{pp} (A)	V _C (V)	I _{pp} (A)
5.0SMDJ5.0A	5RDE	5.0SMDJ5.0CA	5DDE	6.40	7.00	10	5.0	1050	9.2	543.6	12.0	4077.0
5.0SMDJ6.0A	5RDG	5.0SMDJ6.0CA	5DDG	6.67	7.37	10	6.0	1050	10.3	485.5	13.4	3641.3
5.0SMDJ6.5A	5RDK	5.0SMDJ6.5CA	5DDK	7.22	7.98	10	6.5	750	11.2	446.5	14.6	3348.8
5.0SMDJ7.0A	5PDM	5.0SMDJ7.0CA	5DDM	7.78	8.60	10	7.0	300	12.0	416.8	15.6	3126.0
5.0SMDJ7.5A	5PDP	5.0SMDJ7.5CA	5DDP	8.33	9.21	1	7.5	150	12.9	387.7	16.8	2907.8
5.0SMDJ8.0A	5PDR	5.0SMDJ8.0CA	5DDR	8.89	9.83	1	8.0	70	13.6	367.7	17.7	2757.8
5.0SMDJ8.5A	5PDT	5.0SMDJ8.5CA	5DDT	9.44	10.40	1	8.5	30	14.4	347.3	18.7	2604.8
5.0SMDJ9.0A	5PDV	5.0SMDJ9.0CA	5DDV	10.00	11.10	1	9.0	12	15.4	324.8	20.0	2436.0
5.0SMDJ10A	5PDX	5.0SMDJ10CA	5DDX	11.10	12.30	1	10.0	6	17.0	294.2	22.1	2206.5
5.0SMDJ11A	5PDZ	5.0SMDJ11CA	5DDZ	12.20	13.50	1	11.0	2	18.2	274.8	23.7	2061.0
5.0SMDJ12A	5PEP	5.0SMDJ12CA	5BEP	13.30	14.70	1	12.0	2	19.9	252.0	25.9	1890.0
5.0SMDJ13A	5PEQ	5.0SMDJ13CA	5BEQ	14.40	15.90	1	13.0	2	21.5	233.0	28.0	1747.5
5.0SMDJ14A	5PER	5.0SMDJ14CA	5BER	15.60	17.20	1	14.0	2	23.2	216.0	30.2	1620.0
5.0SMDJ15A	5PES	5.0SMDJ15CA	5BES	16.70	18.50	1	15.0	2	24.4	205.0	31.7	1537.5
5.0SMDJ16A	5PET	5.0SMDJ16CA	5BET	17.80	19.70	1	16.0	2	26.0	193.0	33.8	1447.5
5.0SMDJ17A	5PEU	5.0SMDJ17CA	5BEU	18.90	20.90	1	17.0	2	27.6	181.0	35.9	1357.5
5.0SMDJ18A	5PEV	5.0SMDJ18CA	5BEV	20.00	22.10	1	18.0	2	29.2	172.0	38.0	1290.0
5.0SMDJ20A	5PEW	5.0SMDJ20CA	5BEW	22.20	24.50	1	20.0	2	32.4	155.0	42.1	1162.5
5.0SMDJ22A	5PEX	5.0SMDJ22CA	5BEX	24.40	26.90	1	22.0	2	35.5	141.0	46.2	1057.5
5.0SMDJ24A	5PEZ	5.0SMDJ24CA	5BEZ	26.70	29.50	1	24.0	2	38.9	129.0	50.6	967.5
5.0SMDJ26A	5PFE	5.0SMDJ26CA	5BFE	28.90	31.90	1	26.0	2	42.1	119.0	54.7	892.5
5.0SMDJ28A	5PFG	5.0SMDJ28CA	5BFG	31.10	34.40	1	28.0	2	45.4	110.0	59.0	825.0
5.0SMDJ30A	5PFK	5.0SMDJ30CA	5BFK	33.30	36.80	1	30.0	2	48.4	103.0	62.9	772.5
5.0SMDJ33A	5PFM	5.0SMDJ33CA	5BFM	36.70	40.60	1	33.0	2	53.3	93.9	69.3	704.3
5.0SMDJ36A	5PFP	5.0SMDJ36CA	5BFP	40.00	44.20	1	36.0	2	58.1	86.1	75.5	645.8
5.0SMDJ40A	5PFR	5.0SMDJ40CA	5BFR	44.40	49.10	1	40.0	2	64.5	77.6	83.9	582.0
5.0SMDJ43A	5PFT	5.0SMDJ43CA	5BFT	47.80	52.80	1	43.0	2	69.4	72.1	90.2	540.8
5.0SMDJ45A	5PFV	5.0SMDJ45CA	5BFV	50.00	55.30	1	45.0	2	72.7	68.8	94.5	516.0
5.0SMDJ48A	5PFX	5.0SMDJ48CA	5BFX	53.30	58.90	1	48.0	2	77.4	64.7	100.6	485.3
5.0SMDJ51A	5PFZ	5.0SMDJ51CA	5BFZ	56.70	62.70	1	51.0	2	82.4	60.7	107.1	455.3
5.0SMDJ54A	5RGE	5.0SMDJ54CA	5BGE	60.00	66.30	1	54.0	2	87.1	57.5	113.2	431.3
5.0SMDJ58A	5PGG	5.0SMDJ58CA	5BGG	64.40	71.20	1	58.0	2	93.6	53.5	121.7	401.3
5.0SMDJ60A	5PGK	5.0SMDJ60CA	5BGK	66.70	73.70	1	60.0	2	96.8	51.7	125.8	387.8
5.0SMDJ64A	5PGM	5.0SMDJ64CA	5BGM	71.10	78.60	1	64.0	2	103.0	48.6	133.9	364.5
5.0SMDJ70A	5PGP	5.0SMDJ70CA	5BGP	77.80	86.00	1	70.0	2	113.0	44.3	146.9	332.3
5.0SMDJ75A	5PGR	5.0SMDJ75CA	5BGR	83.30	92.10	1	75.0	2	121.0	41.4	157.3	310.5
5.0SMDJ78A	5PGT	5.0SMDJ78CA	5BGT	86.70	95.80	1	78.0	2	126.0	39.7	163.8	297.8
5.0SMDJ85A	5PGV	5.0SMDJ85CA	5BGV	94.40	104.00	1	85.0	2	137.0	36.5	178.1	273.8
5.0SMDJ90A	5PGX			100.00	111.00	1	90.0	2	146.0	34.3	189.8	257.3
5.0SMDJ100A	5PGZ			111.00	123.00	1	100.0	2	162.0	30.9	210.6	231.8
5.0SMDJ110A	5PHE			122.00	135.00	1	110.0	2	177.0	28.3	230.1	212.3
5.0SMDJ120A	5PHG			133.00	147.00	1	120.0	2	193.0	26.0	250.9	195.0
5.0SMDJ130A	5PHK			144.00	159.00	1	130.0	2	209.0	24.0	271.7	180.0
5.0SMDJ150A	5PHM			167.00	185.00	1	150.0	2	243.0	20.6	315.9	154.5
5.0SMDJ160A	5PHP			178.00	197.00	1	160.0	2	259.0	19.3	336.7	144.8
5.0SMDJ170A	5PHR			189.00	209.00	1	170.0	2	275.0	18.2	357.5	136.5

5.0SMDJ Transient Voltage Suppressor Diode Series

Product Dimensions

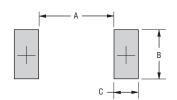




Dimension	SMC (DO-214AB)		
Α	6.60 - 7.11		
A	(0.260 - 0.280)		
В	5.59 - 6.22		
Ь	(0.220 - 0.245)		
С	2.90 - 3.20		
	(0.114 - 0.126)		
D	0.15 - 0.31		
	(0.006 - 0.012)		
E	7.75 - 8.13		
	(0.305 - 0.320)		
F	0.05 - 0.20		
	(0.002 - 0.008)		
G	2.01 - 2.62		
G	(0.080 - 0.103)		
Н	0.76 - 1.52		
	(0.030 - 0.060)		

DIMENSIONS: (INCHES)

Recommended Footprint



Dimension	SMC (DO-214AB)	
A (Mov.)	4.69	
A (Max.)	(0.185)	
D (Min.)	3.07	
B (Min.)	(0.121)	
C (Min.)	1.53	
C (Min.)	(0.060)	

 $\frac{\text{MM}}{(\text{INCHES})}$ DIMENSIONS:

Physical Specifications

Encapsulation......Molded plastic per UL Class 94V-0 Polarity..... Cathode band indicates unidirectional device No cathode band indicates bidirectional device

Environmental Specifications

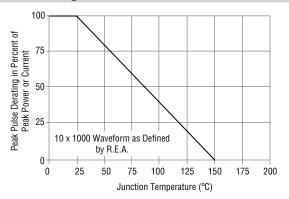
Moisture Sensitivity Level......1

5.0SMDJ Transient Voltage Suppressor Diode Series

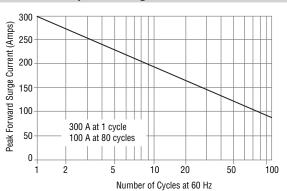
BOURNS

Rating & Characteristic Curves

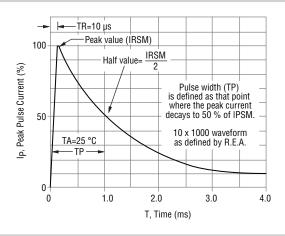
Pulse Derating Curve



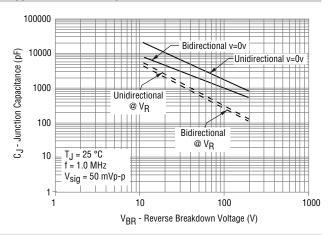
Maximum Non-Repetitive Surge Current



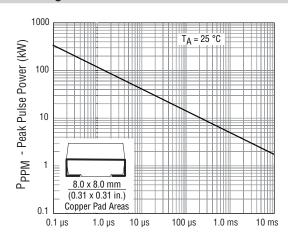
Pulse Waveform



Typical Junction Capacitance

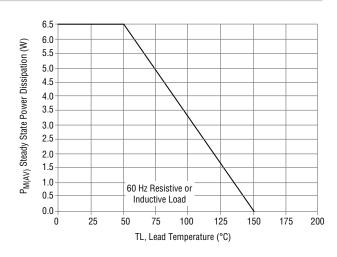


Pulse Rating Curve



t_d - Pulse Width (sec.)

Steady State Power Derating Curve

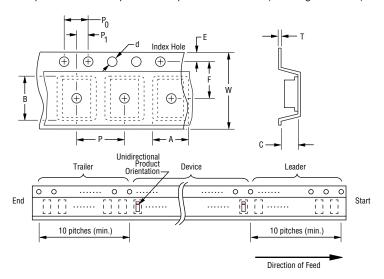


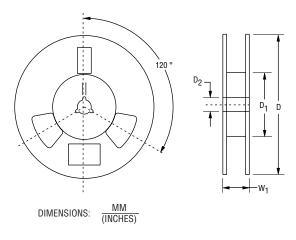
Specifications are subject to change without notice.

Users should verify actual device performance in their specific applications.

Packaging Information

The product will be dispensed in tape and reel format (see diagram below).





Devices are packed in accordance with EIA standard EIA-481-D and specifications shown here.

Item	Symbol	SMC (DO-214AB)		
		7-Inch Reel	13-Inch Reel	
Carrier Width	А	$\frac{6.0 \pm 0.20}{(0.236 \pm 0.079)}$		
Carrier Length	В	$\frac{8.3 \pm 0.20}{(0.327 \pm 0.008)}$		
Carrier Depth	С		± 0.20 ± 0.008)	
Sprocket Hole	d	$\frac{1.50 \pm 0.10}{(0.059 \pm 0.004)}$		
Reel Outside Diameter	D	<u>178</u> (7.008)	330 (12.992)	
Reel Inner Diameter	D ₁	50.0 (1.969) MIN.		
Feed Hole Diameter	D ₂	13.0 +0.50/-0.20 (0.512 +0.020/-0.008)		
Sprocket Hole Position	E	$\frac{1.75 \pm 0.10}{(0.069 \pm 0.004)}$		
Punch Hole Position	F	$\frac{7.50 \pm 0.10}{(0.295 \pm 0.004)}$		
Punch Hole Pitch	Р	$\frac{8.00 \pm 0.10}{(0.315 \pm 0.004)}$		
Sprocket Hole Pitch	P ₀	$\frac{4.00 \pm 0.10}{(0.157 \pm 0.004)}$		
Embossment Center	P ₁	$\frac{2.00 \pm 0.10}{(0.079 \pm 0.004)}$		
Overall Tape Thickness	Т	$0.30 \pm 0.10 \\ (0.012 \pm 0.004)$		
Tape Width	W	$\frac{16.00 \pm 0.30}{(0.630 \pm 0.012)}$		
Reel Width	W ₁	22.4 (0.882) MAX.		
Quantity per Reel		500 3,000		

Legal Disclaimer Notice



This legal disclaimer applies to purchasers and users of Bourns® products manufactured by or on behalf of Bourns, Inc. and its affiliates (collectively, "Bourns").

Unless otherwise expressly indicated in writing, Bourns® products and data sheets relating thereto are subject to change without notice. Users should check for and obtain the latest relevant information and verify that such information is current and complete before placing orders for Bourns® products.

The characteristics and parameters of a Bourns® product set forth in its data sheet are based on laboratory conditions, and statements regarding the suitability of products for certain types of applications are based on Bourns' knowledge of typical requirements in generic applications. The characteristics and parameters of a Bourns® product in a user application may vary from the data sheet characteristics and parameters due to (i) the combination of the Bourns® product with other components in the user's application, or (ii) the environment of the user application itself. The characteristics and parameters of a Bourns® product also can and do vary in different applications and actual performance may vary over time. Users should always verify the actual performance of the Bourns® product in their specific devices and applications, and make their own independent judgments regarding the amount of additional test margin to design into their device or application to compensate for differences between laboratory and real world conditions.

Unless Bourns has explicitly designated an individual Bourns® product as meeting the requirements of a particular industry standard (e.g., ISO/TS 16949) or a particular qualification (e.g., UL listed or recognized), Bourns is not responsible for any failure of an individual Bourns® product to meet the requirements of such industry standard or particular qualification. Users of Bourns® products are responsible for ensuring compliance with safety-related requirements and standards applicable to their devices or applications.

Bourns® products are not recommended, authorized or intended for use in nuclear, lifesaving, life-critical or life-sustaining applications, nor in any other applications where failure or malfunction may result in personal injury, death, or severe property or environmental damage. Unless expressly and specifically approved in writing by two authorized Bourns representatives on a case-by-case basis, use of any Bourns® products in such unauthorized applications might not be safe and thus is at the user's sole risk. Life-critical applications include devices identified by the U.S. Food and Drug Administration as Class III devices and generally equivalent classifications outside of the United States.

Bourns expressly identifies those Bourns® standard products that are suitable for use in automotive applications on such products' data sheets in the section entitled "Applications." Unless expressly and specifically approved in writing by two authorized Bourns representatives on a case-by-case basis, use of any other Bourns® standard products in an automotive application might not be safe and thus is not recommended, authorized or intended and is at the user's sole risk. If Bourns expressly identifies a sub-category of automotive application in the data sheet for its standard products (such as infotainment or lighting), such identification means that Bourns has reviewed its standard product and has determined that if such Bourns® standard product is considered for potential use in automotive applications, it should only be used in such sub-category of automotive applications. Any reference to Bourns® standard product in the data sheet as compliant with the AEC-Q standard or "automotive grade" does not by itself mean that Bourns has approved such product for use in an automotive application.

Bourns® standard products are not tested to comply with United States Federal Aviation Administration standards generally or any other generally equivalent governmental organization standard applicable to products designed or manufactured for use in aircraft or space applications. Bourns expressly identifies Bourns® standard products that are suitable for use in aircraft or space applications on such products' data sheets in the section entitled "Applications." Unless expressly and specifically approved in writing by two authorized Bourns representatives on a case-by-case basis, use of any other Bourns® standard product in an aircraft or space application might not be safe and thus is not recommended, authorized or intended and is at the user's sole risk.

The use and level of testing applicable to Bourns® custom products shall be negotiated on a case-by-case basis by Bourns and the user for which such Bourns® custom products are specially designed. Absent a written agreement between Bourns and the user regarding the use and level of such testing, the above provisions applicable to Bourns® standard products shall also apply to such Bourns® custom products.

Users shall not sell, transfer, export or re-export any Bourns® products or technology for use in activities which involve the design, development, production, use or stockpiling of nuclear, chemical or biological weapons or missiles, nor shall they use Bourns® products or technology in any facility which engages in activities relating to such devices. The foregoing restrictions apply to all uses and applications that violate national or international prohibitions, including embargos or international regulations. Further, Bourns® products and Bourns technology and technical data may not under any circumstance be exported or re-exported to countries subject to international sanctions or embargoes. Bourns® products may not, without prior authorization from Bourns and/or the U.S. Government, be resold, transferred, or re-exported to any party not eligible to receive U.S. commodities, software, and technical data.

To the maximum extent permitted by applicable law, Bourns disclaims (i) any and all liability for special, punitive, consequential, incidental or indirect damages or lost revenues or lost profits, and (ii) any and all implied warranties, including implied warranties of fitness for particular purpose, non-infringement and merchantability.

For your convenience, copies of this Legal Disclaimer Notice with German, Spanish, Japanese, Traditional Chinese and Simplified Chinese bilingual versions are available at:

Web Page: http://www.bourns.com/legal/disclaimers-terms-and-policies

PDF: http://www.bourns.com/docs/Legal/disclaimer.pdf

Mouser Electronics

Authorized Distributor

Click to View Pricing, Inventory, Delivery & Lifecycle Information:

Bourns:

5.0SMDJ20A 5.0SMDJ26A 5.0SMDJ28CA 5.0SMDJ310A 5.0SMDJ130A 5.0SMDJ30A 5.0SMDJ60A
5.0SMDJ85A 5.0SMDJ14CA 5.0SMDJ24A 5.0SMDJ51A 5.0SMDJ43CA 5.0SMDJ30A 5.0SMDJ26CA-H
5.0SMDJ12CA-H 5.0SMDJ18A 5.0SMDJ24CA 5.0SMDJ28A 5.0SMDJ36CA-H 5.0SMDJ17CA 5.0SMDJ17A
5.0SMDJ150A 5.0SMDJ160A 5.0SMDJ48CA 5.0SMDJ45CA 5.0SMDJ16A 5.0SMDJ33CA-H 5.0SMDJ78A
5.0SMDJ15CA-H 5.0SMDJ33A 5.0SMDJ13A 5.0SMDJ43A 5.0SMDJ40CA 5.0SMDJ70A 5.0SMDJ18CA
5.0SMDJ13CA-H 5.0SMDJ170A 5.0SMDJ40A 5.0SMDJ45A 5.0SMDJ13CA 5.0SMDJ20CA 5.0SMDJ16CA
5.0SMDJ12CA 5.0SMDJ26CA 5.0SMDJ36A 5.0SMDJ120A 5.0SMDJ12CA 5.0SMDJ15A 5.0SMDJ30CA
5.0SMDJ12CA 5.0SMDJ36CA 5.0SMDJ90A 5.0SMDJ22A 5.0SMDJ15CA 5.0SMDJ14A 5.0SMDJ100A
5.0SMDJ75A 5.0SMDJ64A 5.0SMDJ48A 5.0SMDJ58A 5.0SMDJ54A 5.0SMDJ33CA 5.0SMDJ10A 5.0SMDJ10A-H
5.0SMDJ10CA 5.0SMDJ10CA-H 5.0SMDJ11A 5.0SMDJ11A-H 5.0SMDJ9.0A 5.0SMDJ9.0CA
5.0SMDJ9.0CA-H 5.0SMDJ8.5A 5.0SMDJ8.5A-H 5.0SMDJ8.5CA-H 5.0SMDJ8.5CA-H 5.0SMDJ8.5CA-H
5.0SMDJ7.5CA 5.0SMDJ7.5CA-H 5.0SMDJ7.0CA 5.0SMDJ7.0CA-H 5.0SMDJ7.5CA-H 5.0SMDJ7.5CA-H 5.0SMDJ7.0CA-H
5.0SMDJ7.5CA 5.0SMDJ7.5CA-H 5.0SMDJ7.0CA-H 5.0SMDJ7.5CA-H 5.0SMDJ7.5CA-H 5.0SMDJ7.0CA-H
5.0SMDJ7.5CA 5.0SMDJ7.5CA-H 5.0SMDJ7.0CA-H 5.0SMDJ7.5CA-H 5.0SMDJ7.5CA-H 5.0SMDJ7.0CA-H
5.0SMDJ60CA 5.0SMDJ7.5CA-H 5.0SMDJ7.0CA-H 5.0SMDJ7.5CA-H 5.0SMDJ7.5CA-H 5.0SMDJ7.5CA-H
5.0SMDJ60CA 5.0SMDJ7.5CA-H 5.0SMDJ7.0CA-H 5.0SMDJ7.5CA-H 5.0SMDJ7.5CA-H 5.0SMDJ7.5CA-H 5.0SMDJ7.0CA-H
5.0SMDJ60CA 5.0SMDJ7.5CA-H 5.0SMDJ7.0CA-H 5.0SMDJ7.5CA-H 5.0SMDJ7.5C