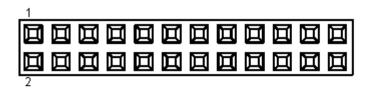
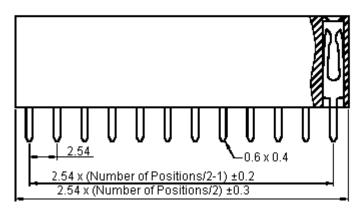


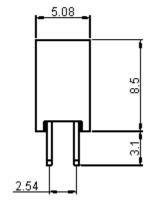
PART NO.

2214S-06SG-85

REVISIONS								
ECN #	REV	DESCRIPTION	DRAWN	DATE	CHECKD	DATE	APPRVD	DATE
-	Α	RELEASED	Veena	02/8/08	Suresh	02/8/08	G. C	17/8/08







Dimensions: Millimetres

Specifications:

 $\begin{array}{lll} \text{Current rating} & : 3.0 \text{A ac/dc.} \\ \text{Voltage rating} & : 250 \text{V ac/dc.} \\ \text{Maximum contact resistance} & : 20 \text{m}\Omega. \\ \text{Minimum insulation resistance} & : 1000 \text{M}\Omega. \\ \text{Withstanding voltage} & : 600 \text{V ac/minute.} \end{array}$

Temperature range : -40°C to +105°C.

Material:

Insulator : High temperature plastic.

Standard colour : Black.
Contact : Copper alloy.

Finish : Selective gold plated.

This data sheet and its contents (the "Information") belong to the Premier Farnell Group (the "Group") or are licensed to it. No licence is granted for the use of it other than for information purposes in connection with the products to which it relates. No licence of any intellectual property rights is granted. The Information is subject to change without notice and replaces all data sheets previously supplied. The Information supplied is believed to be accurate but the Group assumes no responsibility for its accuracy or completeness, any error in or ormission from it or for any use made of it. Users of this data sheet should check for themselves the Information and the suitability of the products for their purpose and not make any assumptions based on information included or omitted. Liability for loss or damage resulting from any reliance on the Information or use of it (including liability resulting from engligence or where the Group was aware of the possibility of such loss or damage arising) is excluded. This will not operate to limit or restrict the Group is liability for death or personal injury resulting from its negligence.

TO	I FR	ΔN	CES:

UNLESS OTHERWISE SPECIFIED, DIMENSIONS ARE FOR REFERENCE PURPOSES ONLY.

	DRAWN BY:	DATE:
	Veena	02/08/08
	CHECKED BY:	DATE:
	Suresh	02/08/08
	APPROVED BY:	DATE:
	G.Cook	17/08/08

DRAWING TITLE:

PCB Socket Double Row Straight - 6 Way

_					
	SIZE	DWG NO.	1 440004000	ELECTRONIC FILE	REV
	Α		M10001360	2214S-XXSG-85-F1_1_DWG	Α

SCALE: NTS U.O.M.: mm SHEET: 1 OF 2



PART NO.

2214S-06SG-85

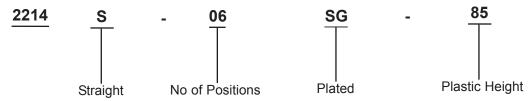
REVISIONS								
ECN #	ECN # REV DESCRIPTION		DRAWN	DATE	CHECKD	DATE	APPRVD	DATE
-	Α	RELEASED	Veena	02/8/08	Suresh	02/8/08	G. C	17/8/08

Specification Table

Number of Positions	Α	В	Part Number
6	8.12	5.08	2214S-06SG-85

Dimensions: Millimetres

Part Number Explanation:



Number of Positions : 06 = 6 Positions.

Plastic Height : 85 = 8.5mm.

Plated : SG = Selective Gold Plated.

http://www.farnell.com

http://www.newark.com

http://www.cpc.co.uk

SHEET:

2

OF 2

This data sheet and its contents (the "Information") belong to the Premier Farnell Group (the "Group") or are is licensed to it. No licence is granted for the use of it other than for information purposes in connection with the products to which it relates. No licence of any intellectual property rights is granted. The Information is subject to change without notice and replaces all data sheets previously supplied. The Information supplied is believed to be accurate but the Group assumes no responsibility for its accuracy or completeness, any error in or or mission from it or for any use made of it. Users of this data sheet should check for themselves the Information and the suitability of the products for their purpose and not make any assumptions based on information included or omitted. Liability for loss or damage resulting from any reliance on the Information or use of it (including liability resulting from negligence or where the Group was aware of the possibility of such loss or damage arising is excluded. This will not operate to limit or restrict the Group's liability for death or personal injury resulting from its negligence. SPC MULITICOMP is the registered trademark of the Group. © Premier Famili pic 2008.

UNLESS OTHERWISE SPECIFIED, DIMENSIONS ARE FOR REFERENCE PURPOSES ONLY.
SPECIFIED,
DIMENSIONS ARE
FOR REFERENCE
PURPOSES ONLY.

TOLERANCES:

DRAWN BY:	DATE:
Veena	02/08/08
CHECKED BY:	DATE:
Suresh	02/08/08
APPROVED BY:	DATE:
G.Cook	17/08/08

SCALE: NTS

DRAW	ING TITLE:		
		PCB Socket Double Ro	w Straight - 6 Way

U.O.M.: mm

SIZE	DWG NO.	M10001360	ELECTRONIC FILE		REV
Α		14110001000	2214S-XXSG-85-F1_1_DWG		Α