

Product Search Data Sheet

Note: This datasheet may be out of date

Please download the latest datasheet of DLW21SN921SK2#from the official website of Murata Manufacturing Co., Ltd.

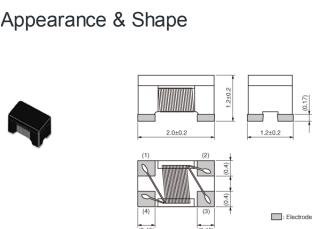
https://www.murata.com/en-global/products/productdetail?partno=DLW21SN921SK2%23

DLW21SN921SK2#

"#" indicates a package specification code.

In Production REACH RoHS

< List of part numbers with package codes > DLW21SN921SK2L DLW21SN921SK2B





- 1. DLW21S series realizes small size and low profile. 2.0x1.2x1.2mm
- 2. High common mode impedance at high frequency effects excellent noise suppression performance.
- 3. Various common mode impedance items of 67 to 920 ohm can be used, considering noise level and signal frequency.
- 4. DLW21S series enables noise suppression for differential signal line without distortion in high speed signal transmission due to its high coupling.
- 5. Small dimension enables higher density packaging.

Applications

(0.17)

(in mm)

- 1. USB lines of PC, Peripheral equipment
- 2. LVDS lines of Note-PCs, LCDs
- 3. USB lines of Small digital AV equipment such as digital cameras



Other Usage

Packaging Information

For general

Packaging	Specifications	Minimum Order Quantity
L	180mm Embossed Tape	2000
В	Bulk(Bag)	500

Attention

1. This datasheet is downloaded from the website of Murata Manufacturing Co., Ltd. Therefore, it's specifications are subject to change or our products in it may be discontinued without advance notice. Please check with our sales representatives or product engineers before ordering

2. This datasheet has only typical specifications because there is no space for detailed specifications.

Therefore, please review our product specifications or consult the approval sheet for product specifications before ordering



Note: This datasheet may be out of date

Please download the latest datasheet of DLW21SN921SK2#from the official website of Murata Manufacturing

Co., Ltd. https://www.murata.com/en-global/products/productdetail?partno=DLW21SN921SK2%23

DLW21SN921SK2#

"#" indicates a package specification code.

Specifications

Shape	SMD	Operating Temperature Range	-40℃ to 85℃
Size Code (in mm)	2012	Mass(typ.)	0.011g
Size Code (in inch)	0805	Number of Circuit	1
Length	2.0mm	Operating Temperature Range(Self- temperature rise is included)	No
Length Tolerance	±0.2mm		
Width	1.2mm		
Width Tolerance	±0.2mm		
Thickness	1.2mm		
Thickness Tolerance	±0.2mm		
Common Mode Impedance (at 100MHz)	920Ω		
Common Mode Impedance (at 100MHz) Tolerance	±25%		
Rated Current	160mA		
Rated Voltage	50Vdc		
Withstanding Voltage	125Vdc		
DC Resistance(max.)	0.95Ω		
DC Resistance	0.95Ω max.		
Insulation Resistance(min.)	10ΜΩ		

2 of 3

Attention

1. This datasheet is downloaded from the website of Murata Manufacturing Co., Ltd. Therefore, it's specifications are subject to change or our products in it may be discontinued without advance notice. Please check with our sales representatives or product engineers before ordering.

without advance notice. Please check with our sales representatives or product engineers before ordering. 2.This datasheet has only typical specifications because there is no space for detailed specifications.

Therefore, please review our product specifications or consult the approval sheet for product specifications before ordering



Note: This datasheet may be out of date

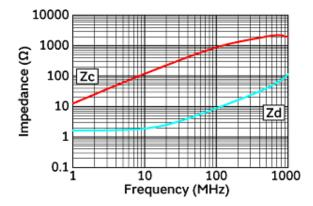
Please download the latest datasheet of DLW21SN921SK2#from the official website of Murata Manufacturing Co., Ltd.

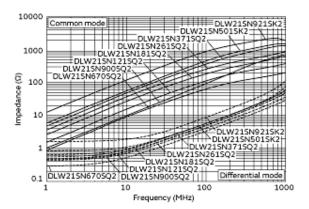
https://www.murata.com/en-global/products/productdetail?partno=DLW21SN921SK2%23

DLW21SN921SK2#

"#" indicates a package specification code.

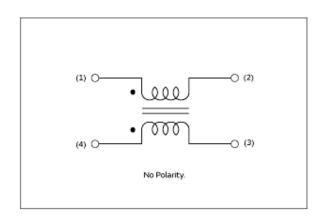






Impedance-Frequency Characteristics

Impedance-Frequency Characteristics (Main Items)



Equivalent Circuit

3 of 3

Attention

 This datasheet is downloaded from the website of Murata Manufacturing Co., Ltd. Therefore, it's specifications are subject to change or our products in it may be discontinued without advance notice. Please check with our sales representatives or product engineers before ordering.
This datasheet has only typical specifications because there is no space for detailed specifications.

Therefore, please review our product specifications or consult the approval sheet for product specifications before ordering.

