


JWPF CONNECTOR

Crimp style wire-to-wire connectors



Applicable for water-proof usage. This is the wire-to-wire connector that is more than grade 7 ingress protection of JIS C 0920.



• Water-proof grade

More than grade 7 ingress protection of JIS C 0920.

Contained seal ring

Seal ring is applied for complete sealing at mating side that is contained in the tab housing which protects from dust, scratch & etc.

Solid rubber seal

Solid rubber seal is used for wire side sealing that makes the size compact.

• Double-spring construction

Contact has double-spring construction, main spring and assist spring, that ensures superior contact force.

• Housing-to-terminal locks

Spring action housing-to-terminal locks are an inherent part of the housing, and assure smooth contact insertion and firm contact retention yet with low insertion force.

• Inter-housing lock

This inter-housing lock secures the plug to the receptacles and prevents accidental disconnection. The lock with protector on both sides is protected and is not affected by external forces that might result from the routing of wires.

Specifications —

• Current rating: 3A AC, DC (AWG #22)

Voltage rating: 100V AC, DC
Temperature range: -25°C to +85°C

(including temperature rise in applying

electrical current)

• Contact resistance: Initial value/5m Ω max.

After environmental testing/10m Ω max.

• Insulation resistance: 800M Ω min. • Withstanding voltage: 1,000V AC/minute

 Applicable wire: AWG #26 to #22 0.13 to 0.33mm²

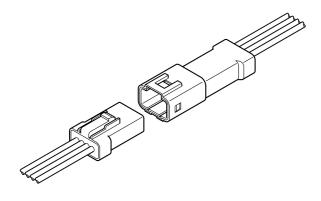
• Applicable panel thickness: 1.4 to 1.74mm(.055" to .069")

 Water-proof grade: More than grade 7 ingress protection of JIS C 0920

* Contact JST if Lead-Free product is required.


* Refer to "General Instruction and Notice when using Terminals and Connectors" at the end of this catalog.

* Contact JST for details.



JWPF CONNECTOR

Contact -



Model No.		Applicable wire			
Tab contact	Receptacle contact	mm²	AWG #	Insulation O.D.mm(in.)	Q'ty / reel
SWPT-001T-025	SWPR-001T-P025	0.13 to 0.33	26 to 22	1.4 to 1.68(.055 to .066)	8,200

Material and Finish

Tab contact: Brass, tin-plated Receptacle contact: Copper alloty, tin-plated

Housing -

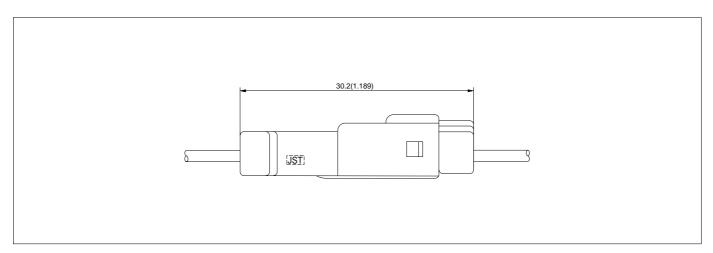
Material: PBT, UL94V-0, natural (white)

Circuits	Tab housing (for Tab contact)		Receptacle housing (for Receptacle contact)		
	02T-JWPF-VSLE-S	Q'ty / bag	02R-JWPF-VSLE-S	Q'ty / bag	
2	25.8(1.016) 8.1(.319) 90.700 1.2000	1,000	5.5(.217) 1.5(.059) 16.5(.650)	1,000	
	03T-JWPF-VSLE-S	Q'ty / bag	03R-JWPF-VSLE-S	Q'ty / bag	
3	25.8(1.016) 8.1(.319) (75) (80) (90) (90) (90) (90) (90) (90) (90) (9	1,000	5.5(.217) 1.5(.059) 16.5(.650)	1,000	
	04T-JWPF-VSLE-S	Q'ty / bag	04R-JWPF-VSLE-S	Q'ty / bag	
4	25.8(1.016)	1,000	5.5(.217) 1.5(.059) 16.5(.650)	1,000	
	08T-JWPF-VSLE-D 25.8(1.016) 12.1(.476)	Q'ty / bag	08R-JWPF-VSLE-D 9.5(.374) 1.5(.059) 16.5(.650)	Q'ty / bag	
8	11.0(.433)	1,000	9.5(3.74) 15(35) 16.5(650)	1,000	

Note: 1. Receptacle housing comes with seal rubber plate.
2. Tab housing comes with seal rubber plate, seal ring and seal ring holder.

JWPF CONNECTOR

Assembly layout -



Applicator for the semi-automatic press AP-K2N ————

Contact	Crimp applicator MKS-L		Compact crimp a	pplicator MKS-LS	Strip-crimp applicator MKS-SC
	with safety cover	without safety cover	with safety cover	without safety cover	with safety cover
SWPT-001T-025	APLMK SWPR/T001-025	APLNC SWPR/T001-025	APLMKLS SWPR/T001-025	APLLSNC SWPR/T001-025	-
SWPR-001T-P025	APLMK SWPR/T001-025	APLNC SWPR/T001-025	APLMKLS SWPR/T001-025	APLLSNC SWPR/T001-025	-